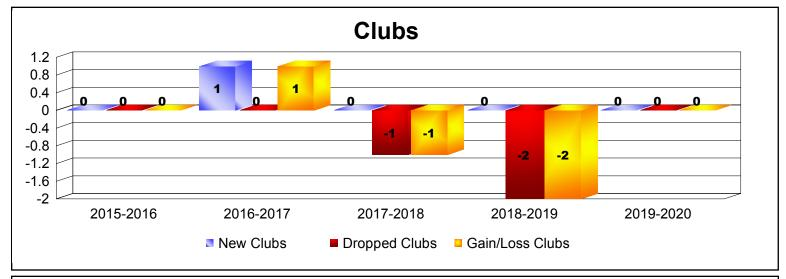
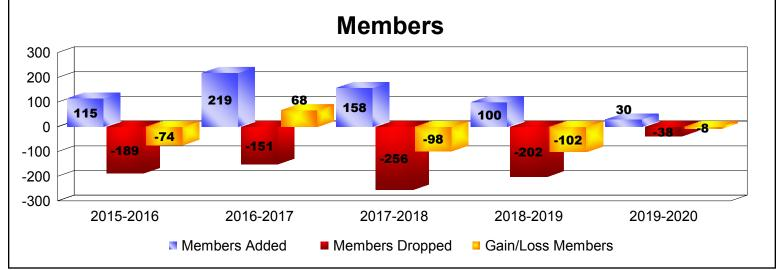
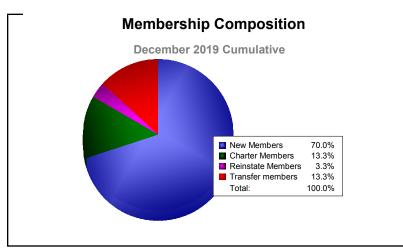
District 12 S

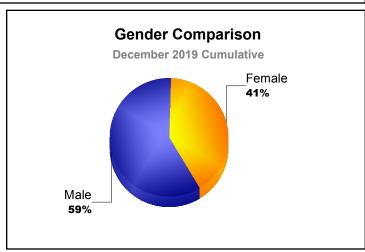
As of December 2019 Cumulative

Year	New Clubs	Dropped Clubs	Gain/ Loss Clubs	New Members	Charter Members	Reinstate Members	Transfer Members	Total Member Added	Total Members Dropped	Gain/ Loss Members
2015-2016	0	0	0	106	5	2	2	115	-189	-74
2016-2017	1	0	1	183	27	4	5	219	-151	68
2017-2018	0	-1	-1	136	3	11	8	158	-256	-98
2018-2019	0	-2	-2	93	1	3	3	100	-202	-102
2019-2020	0	0	0	21	4	1	4	30	-38	-8
Average	0	-1	0	108	8	4	4	124	-167	-43









MBR0065 Page 1 of 1 1/6/2020 4:31:28AM